Level	League(s)/division(s)							
1	Premier League							
2	EFL Championship							
3	EFL League One							
4	EFL League Two							
5 (Step 1)	National League							
6 (Step 2)	National League North			National League South				
7 (Step 3)		emier League Division		n League Division	Southern League South Division		<mark>Isthmian League</mark> Premier Division	
8 (Step 4)	Northern Premier League Div. 1 East	Northern Premier League Div. 1 Midlands	Northern Premier League Div. 1 West	Southern League Div. 1 Central	Southern League Div. 1 South	Isthmian League Div. 1 South Central	Isthmian League Div. 1 North	Isthmian League Div. 1 South East
9 (Step 5)	Combined Counties League Premier Division North Combined Counties League Premier Division South Eastern Counties League Premier Division Essex Senior League Hellenic League Premier Division Midland League Premier Division North West Counties League Premier Division Northern Counties East League			Northern League Division One Southern Combination League Premier Division Southern Counties East League Premier Division Spartan South Midlands League Premier Division United Counties League Premier Division North United Counties League Premier Division South Wessex League Premier Division Western League Premier Division				
10 (Step 6)	Combined Counties League Division One Eastern Counties League Division One North Eastern Counties League Division One South Hellenic League Division One Midland League Division One North West Counties League Division One North North West Counties League Division One South Northern Counties East League Division One			Northern League Division Two South West Peninsula League Premier Division East South West Peninsula League Premier Division West Southern Combination League Division One Southern Counties East League Division One Spartan South Midlands League Division One United Counties League Division One Wessex League Division One Western League Division One				

Current members

EFL League 2

Barrow	5,045	Club Owned Ground
Bolton Wanderers	28,723	Club Owned Ground
Bradford City	25,136	Leased
Cambridge United	8,127 (4,376 seated)	Club Owned Ground
Carlisle United	17,949	Club Owned Ground
Cheltenham Town	7,066	Club Owned Ground
Colchester United	10,105	Ground Leased from local Authority
Crawley Town	6,134	Ground Leased from Local Authority
Exeter City	8,541	Ground Leased from Local Authority
Forest Green Rovers	5,147(2,000 seated)	Ground Leased from Local Authority
Grimsby Town	9,031 (9,031 seated)	Club Owned Ground
Harrogate Town	5,000 (1,000 seated	Club Owned Ground
Leyton Orient	9,271	Ground Leased from Local Authority
Mansfield Town	9,186	Club Owned Ground
Morecambe	6,476 (2,247 seated)	Unknown
Newport County	7,850	Club Owned Ground
Oldham Athletic	13,513	Unknown
Port Vale	19,052	Club Owned Ground
Salford City	5,106 (2,246 seated	Leased
Scunthorpe United	9,088	Club Owned Ground
Southend United	12,392	Club Owned Ground
Stevenage	7,800	Club Owned Ground
Tranmere Rovers	16,567	Club Owned Ground
Walsall	11,300	Unkown
	Bolton Wanderers Bradford City Cambridge United Carlisle United Cheltenham Town Colchester United Crawley Town Exeter City Forest Green Rovers Grimsby Town Harrogate Town Leyton Orient Mansfield Town Morecambe Newport County Oldham Athletic Port Vale Salford City Scunthorpe United Southend United Stevenage Tranmere Rovers	Bolton Wanderers 28,723 Bradford City 25,136 Cambridge United 8,127 (4,376 seated) Carlisle United 17,949 Cheltenham Town 7,066 Colchester United 10,105 Crawley Town 6,134 Exeter City 8,541 Forest Green Rovers 5,147(2,000 seated) Grimsby Town 9,031 (9,031 seated) Harrogate Town 5,000 (1,000 seated) Leyton Orient 9,271 Mansfield Town 9,186 Morecambe 6,476 (2,247 seated) Newport County 7,850 Oldham Athletic 13,513 Port Vale 19,052 Salford City 5,106 (2,246 seated) Southorpe United 9,088 Southend United 12,392 Stevenage 7,800 Tranmere Rovers 16,567

Average seats: *insufficient data*Average capacity (From available data): 10,983

Current members

National League

•	Aldershot Town	4,525 (525 seated)	Ground Leased from Local Authority
•	Altrincham	7,873 (1,323 seated)	Club Owned Ground
•	Barnet	6,500 (5,419 seated)	Club Owned Ground
•	Boreham Wood	4,500 (1,700 seated)	Club Owned Ground
•	Bromley	5,000 (1,700 seated)	Club Owned Ground
•	Chesterfield	10,500	Club Owned Ground
•	Dagenham & Redbridge	6,078	Leased
•	Dover Athletic	5,745	Ground Leased from Local Authority
•	Eastleigh	5,192 (2,700 seated)	Club Owned Ground
•	FC Halifax Town	14,061 (5,830 seated)	Ground Leased from Local Authority
•	Grimsby Town	9,031 (9,031 seated)	Club Owned Ground
•	Hartlepool United	7,858	Ground Leased from Local Authority
•	King's Lynn Town	8,200 (1,200 seated)	Unknown
•	Maidenhead United	4,000 (550 seated)	Club Owned Ground
•	Notts County	19,841	Unknown
•	Solihull Moors	5,500	Club Owned Ground
•	Southend United	12,392	Unknown
•	Stockport County	10,852 (10,852 seated)	Ground Owned by Local Authority
•	Torquay United	6,200 (2,992 seated)	Ground Owned by Local Authority
•	Wealdstone	4,085 (709 seated)	Club Owned Ground
•	Weymouth	6,600 (900 seated)	Club Owned Ground
•	Woking	6,036 (2,500 seated)	Leased
•	Wrexham	10,771	Leased
•	Yeovil Town	9,565 (5,212 seated)	Leased

Average seats (From available data): 2,375* Average capacity (From available data): 7,954

^{*}Not including all-seater stadiums

National League Stadiums

Satellite Images from Google Maps

Aldershot Town

Ground: Recreation Ground

<u>Capacity:</u> 7,100 (2,000 seated)



Altrincham

Ground: Moss Lane

Capacity: 7,873 (1,323 seated)



Barnet

Ground: The Hive Stadium


Capacity: 6,500 (5,419 seated)



Boreham Wood

Ground: Meadow Park

Capacity: 4,500 (1,700 seated)



Bromley

Ground: Hayes Lane

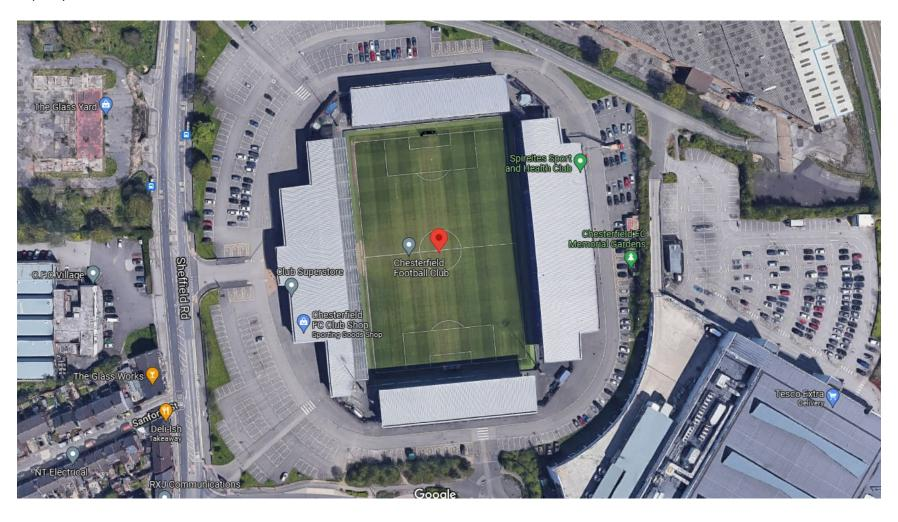
Capacity: 5,000 (1,700 seated)



Chesterfield

Ground: Technique Stadium

Capacity: 10,500



Dagenham & Redbridge

Ground: Chigwell Construction Stadium

Capacity: 6,078



Dover Athletic

Ground: Crabble Athletic Ground

Capacity: 5,745



Eastleigh

Ground: Ten Acres

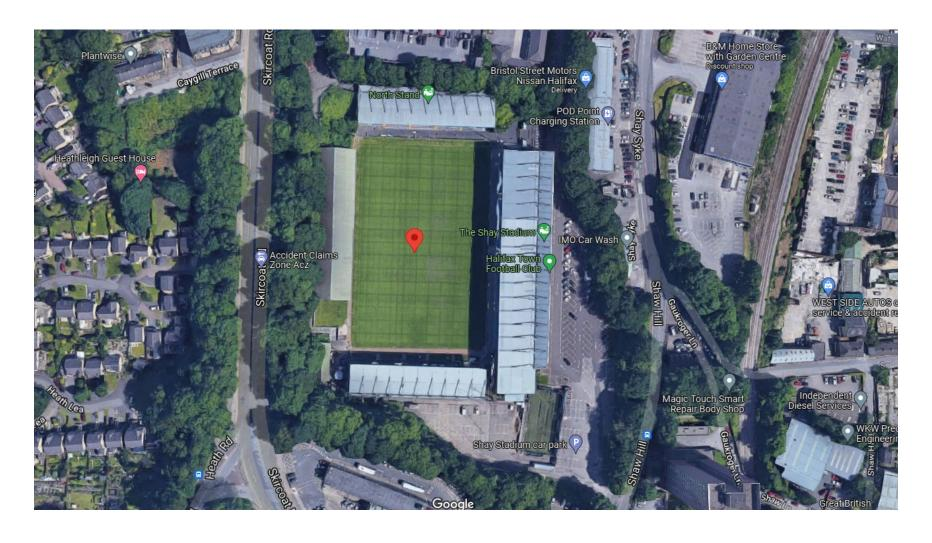
Capacity: 5,192 (2,700 seated)



FC Halifax Town

Ground: The Shay


Capacity: 14,061 (5,830 seated)



Grimsby Town

Ground: Blundell Park


Capacity: 9,031 (9,031 seated)



Hartlepool United

Ground: Victoria Park

Capacity: 7,858



King's Lynn Town

Ground: The Walks


Capacity: 8,200 (1,200 seated)



Notts County

Ground: Meadow Lane


Capacity: 19,841



Solihull Moors

Ground: Damson Park


Capacity: 5,500



Maidenhead United

Ground: York Road


Capacity: 4,000 (550 seated)



Southend United

Ground: Roots Hall

Capacity: 12,392



Stockport County

Ground: Edgeley Park


Capacity: 10,852 (10,852 seated)



Torquay United

Ground: Plainmoor

Capacity: 6,200 (2,992 seated)



Wealdstone

Ground: Grosvenor Vale

Capacity: 4,085 (709 seated)



Weymouth

Ground: Bob Lucas Stadium


Capacity: 6,600 (900 seated)



Woking

Ground: Kingfield Stadium

Capacity: 6,036 (2,500 seated)



Wrexham

Ground: Racecourse Ground

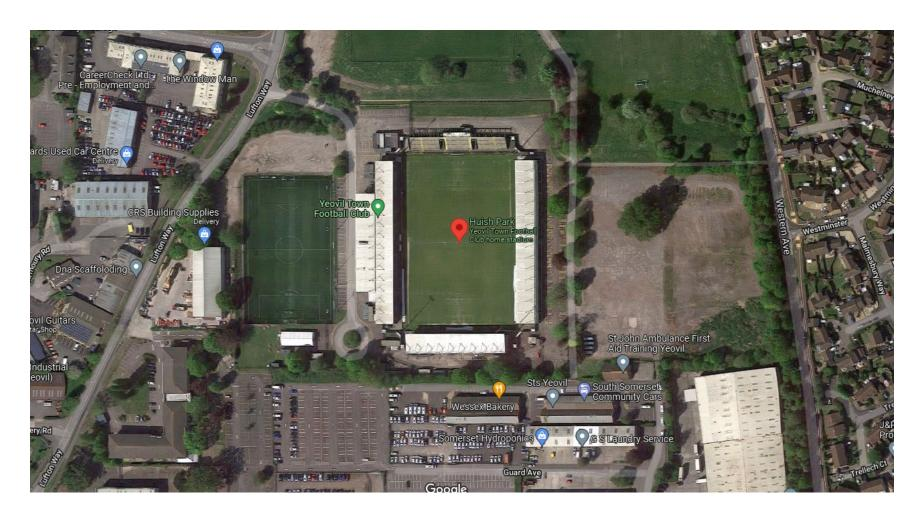
Capacity: 10,771



Yeovil Town

Ground: Huish Park

Capacity: 9,565 (5,212 seated)



Current National League South Members

•	Bath City	3,528 (1,006 seated)	Club Owned Ground
•	Billericay Town	5,000 (2,000 seated)	Club Owned Ground
•	Braintree Town	4,222 (553 seated)	Ground Leased from Local Authority
•	Chelmsford City	3,000 (1,300 seated)	Ground Leased from Local Authority
•	Chippenham Town	3,500 (800 seated)	Unknown
•	Concord Rangers	3,300	Club Owned Ground
•	Dartford	4,100 (642 seated)	Ground Leased from Local Authority
•	Dorking Wanderers	3,000 (522 seated)	Ground Leased from Local FA?
•	Dulwich Hamlet	3,000 (500 seated)	Ground Leased
•	Eastbourne Borough	4,151 (600 seated)	Ground Leased
•	Ebbsfleet United	4,769 (2,179 seats)	Club Owned Ground
•	Hampton & Richmond Borough	3,500 (644 seated)	Club Owned Ground
•	Havant & Waterlooville	5,300 (710 seated)	Club Owned Ground
•	Hemel Hempstead Town	3,152 (300 seated)	Club Owned Ground
•	Hungerford Town	3,034 (500 seated)	Club Owned Ground
•	Maidstone United	4,200 (792 seated)	Club Owned Ground
•	Oxford City	3,500	Unknown
•	Slough Town	2,000	Ground Leased from Local Authority
•	St Albans City	5,007 (667 seated)	Ground Leased from Local Authority
•	Tonbridge Angels	3,000 (760 seated)	Ground Leased from Local Authority
•	Welling United	4,000 (1,000 seated)	Ground Leased

Average seats (From available data): 860 Average capacity (From available data): 3,572

National League South Stadiums

Satellite Images from Google Maps

Bath City F.C.

Ground: Twerton Park

<u>Capacity:</u> 3,528 (1,006 seated)



Billericay Town F.C.

Ground: New Lodge

<u>Capacity:</u> 5,000 (2,000 seated)



Braintree Town F.C.

Ground: Cressing Road

<u>Capacity:</u> 4,222 (553 seated)



Chelmsford City F.C.

Ground: Melbourne Stadium

<u>Capacity:</u> 3,000 (1,300 seated)



Chippenham Town F.C.

Ground: Hardenhuish Park

<u>Capacity:</u> 3,500 (800 seated)



Concord Rangers F.C.

Ground: Thames Road

Capacity: 3,300



Dartford F.C.

Ground: Princes Park

<u>Capacity:</u> 4,100 (642 seated)



Dorking Wanderers F.C.

Ground: Meadowbank

<u>Capacity:</u> 3,000 (522 seated)



Dulwich Hamlet F.C.

Ground: Champion Hill

<u>Capacity:</u> 3,000 (500 seated)



Eastbourne Borough F.C.

Ground: Priory Lane

<u>Capacity:</u> 4,151 (600 seated)



Ebbsfleet United F.C.

Ground: Stonebridge Road

<u>Capacity:</u> 4,769 (2,179 seats)



Hampton & Richmond Borough F.C.

Ground: The Beveree Stadium

<u>Capacity:</u> 3,500 (644 seated)



Havant & Waterlooville F.C.

Ground: Draper Tools Community Stadium

<u>Capacity:</u> 5,300 (710 seated)



Hemel Hempstead Town F.C.

Ground: Vauxhall Road

<u>Capacity:</u> 3,152 (300 seated)



Hungerford Town F.C.

Ground: Bulpit Lane

<u>Capacity:</u> 3,034 (500 seated)



Maidstone United F.C.

Ground: Gallagher Stadium

Capacity: 4,200 (792 seated)



Oxford City F.C.

Ground: Marsh Lane

Capacity: 3,500



Slough Town F.C.

Ground: Arbour Park


Capacity: 2,000



St Albans City F.C.

Ground: Clarence Park

Capacity: 5,007 (667 seated)



Tonbridge Angels F.C.

Ground: Longmead Stadium

Capacity: 3,000 (760 seated)



Welling United F.C.

Ground: Park View Road

Capacity: 4,000 (1,000 seated)



Current Isthmian League members

Premier Division

•	Bishop's Stortford	4,525 (525 seated)	Club Owned Ground
•	Bognor Regis Town	4,500 (350 seated)	Club Owned Ground
•	Bowers & Pitsea	2,661 (300 seated)	Club Owned Ground
•	Brightlingsea Regent	107 seated +150 covered terrace	Club Owned Ground
•	Carshalton Athletic	5,000 (240 seated)	Ground Leased from Local Authority
•	Cheshunt	3,500 (424 seated)	Ground Leased from Local Authority
•	Corinthian-Casuals	2,000 (161 seated)	Club Owned Ground
•	Cray Wanderers – Current Ground	5,000 (1,700 seated)	Groundshare with Bromley FC
•	Cray Wanderers – Proposed	1,300 (388 seated)	Proposed Ground (planning stage)
•	East Thurrock United	3,500 (160 seated)	Club Owned Ground
•	Enfield Town	2,500	Ground Leased from Local Authority
•	Folkestone Invicta	4,000 (336 seated)	Ground Leased from Local Authority
•	Haringey Borough	2,500 (280 seated)	Club Owned Ground
•	Hornchurch	3,500 (800 seated)	Ground Leased from Local Authority
•	Horsham	1,300?	Club Owned Ground
•	Kingstonian	2,000 (251 seated)	Groundshare with Corinthian-Casuals
•	Leatherhead	3,400	Ground Leased
•	Lewes	3,000	Ground Leased
•	Margate	2,100 (400 seated)	Ground Leased from Local Authority
•	Merstham	2,500 (174 seated)	Unknown
•	Potters Bar Town	2,500 (250 seated)	Unknown
•	Wingate & Finchley	1,500 (500 seated)	Unknown
•	Worthing	4,000	Unknown

Average seats (From available data): 394 Average capacity (From available data): 2,897

Isthmian League South Stadiums

Satellite Images from Google Maps

Bishop's Stortford F.C.

Ground: Woodside Park. Completed in 1999.

Capacity: 4,525 (525 seated) - Seated stands on either side of the pitch, with covered terracing at each end



Bognor Regis Town F.C.

Ground: Nyewood Lane.

<u>Capacity:</u> 4,500 (350 seated) - mostly covered accommodation



Bowers & Pitsea F.C.

Ground: Len Salmon Stadium.

Capacity: 2,661 (300 seated) – seated stand on one side of the pitch, covered standing area next to the seated stand



Brightlingsea Regent F.C.

Ground: North Road.

<u>Capacity:</u> 107-seat stand plus 150-capacity covered terrace



Carshalton Athletic F.C.

Ground: War Memorial Sports Ground.

<u>Capacity:</u> 5,000 (240 seated)



Cheshunt F.C.

Ground: Theobalds Lane.

3,500 (424 seated) - main stand seating 250 on the halfway line, second seated stand on opposite side of pitch plus two small covered standing areas behind each goal. Capacity:



Corinthian Casuals F.C.

Ground: King George's Field.

Capacity: 2,000 (161 seated) - Covered standing behind both goals & stand along one side of the pitch (incl. small section of seating)



Cray Wanderers F.C.

Ground: Hayes Lane.

<u>Capacity:</u> 5,000 (1,300 seated) – Planning Granted, unsure of current status.



East Thurrock United F.C.

Ground: Rookery Hill.


3,500 (160 seated) - 160-seat main stand with covered terrace on the other side of the pitch, together with two covered areas behind one goal. Capacity:



Enfield Town F.C.

Ground: Queen Elizabeth II Stadium.


Capacity: 2,500



Folkestone Invicta F.C.

Ground: Cheriton Road.


<u>Capacity:</u> 4,000 (336 seated)



Haringey Borough F.C.

Ground: Coles Park.

Capacity: 2,500 (280 seated)



Hornchurch F.C.

Ground: Hornchurch Stadium.

Capacity: 3,500 (800 seated)



Horsham F.C.

Ground: The Camping World Community Stadium.

Capacity: 1,300?



Kingstonian F.C.

Groundshare with Corinhtian Casuals

Leatherhead F.C.

Ground: Fetcham Grove.

Capacity: 3,400



Lewes F.C.

Ground: The Dripping Pan.

Capacity: 3,000



Margate F.C.

Ground: Hartsdown Park.

Capacity: 2,100 (400 seated)



Merstham F.C.

Ground: Moatside.

Capacity: 2,500 (174 seated)



Potters Bar Town F.C.

Ground: The LA Construction Stadium.

Capacity: 2,500 (250 seated) - 2 stands (2018-19) with capacity for 100 seats & 100 people standing



Wingate & Finchley F.C.

Ground: The Maurice Rebak Stadium.


Capacity: 1,500 (500 seated)



Worthing F.C.

Ground: Woodside Road.

Capacity: 4,000



Current Southern League- Div 1 Central

 AFC Dunstable
 3,200 (350 seated)

 Aylesbury United
 5,000 (284 seated)

 Barton Rovers
 4000 (160 seated)

 Bedford Town
 3,000 (300 seated)

 Berkhamsted
 2,500 (170 seated)

 Biggleswade
 3,000 (300 seated)

Colney Heath Unknown

 Didcot Town
 3,500 (350 seated)

 FC Romania
 3,500 (424 seated)

 Harlow Town FC
 3,500 (500 seated)

 Hertford Town
 6,500 (200 seated)

 Kempston Rovers
 2,000 (152 seated)

Kidlington Unknown

North Leigh 2000(175 seated)St Neots Town 3,500 (250 seated)

Thame United 2,500
Waltham Abbey 550
Wantage Town 1,500

• Ware 3,300 (250 seated)

Welwyn Garden City
 Unkown

Average seats (From available data): 245 Average capacity (From available data): 3,120

(Local clubs highlighted)

Southern League Div 1 Central Stadiums

Satellite Images from Google Maps

(Local clubs only)

Harlow Town

Ground: The Harlow Arena


Capacity: 3,500 (500 seated)



Hertford Town

Ground: Hertingfordbury Park

Capacity: 6,500 (200 seated)



Ware

Ground: Wodson Park

Capacity: 3,300 (250 seated)

